

STK4036II

AF Power Amplifier (Split Power Supply) (50W min, THD = 0.4%)

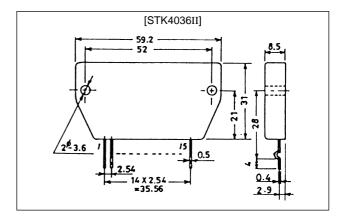
Features

- Compact package for thin-type audio sets
- Member of pin-compatible series with outputs of 20 to 200W
- Easy heatsink design to disperse heat generated in thintype stereo sets
- Constant-current circuit to reduce supply switch-on and switch-off shock noise
- External supply switch-on and switch-off shock noise muting, load short-circuit protection, thermal shutdown and other circuits can be tailor-designed.

Package Dimensions

unit: mm

4033



Specifications

Maximum Ratings at Ta = 25°C

Parameter	Symbol	Conditions	Ratings	Unit
Maximum supply voltage	V _{CC} max		±52	V
Thermal resistance	Өј-с		1.8	°C/W
Junction temperature	Tj		150	°C
Operating substrate temperature	Tc		125	°C
Storage temperature	Tstg		-30 to +125	°C
Available time for load short-circuit ¹	t _s	$V_{CC} = \pm 35V, R_L = 8\Omega,$ f = 50Hz, P _O = 50W	2	s

Recommended Operating Conditions at Ta = 25°C

Parameter	Symbol	Conditions	Ratings	Unit
Recommended supply voltage	V _{CC}		±35	V
Load resistance	R _L		8	Ω

$\textbf{Operating Characteristics} \ \ \text{at Ta} = 25^{\circ}C, \ V_{CC} = \pm 35V, \ R_{L} = 8\Omega \ \ (\text{noninductive load}), \ Rg = 600\Omega, \ VG = 40dB$

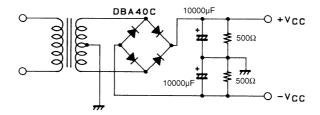
Parameter	Symbol	Conditions	min	typ	max	Unit
Quiescent current	I _{cco}	V _{CC} = ±42V	10	20	50	mA
Output power	P _O (1)	THD = 0.4%, f = 20Hz to 20kHz	50	-	-	W
	P _O (2)	$V_{CC} = \pm 31$ V, THD = 1.0%, $R_L = 4\Omega$, $f = 1$ kHz	55	-	-	W
Total harmonic distortion	THD	P _O = 1.0W, f = 1kHz	-	-	0.3	%
Frequency response	f _L , f _H	$P_O = 1.0W$, $^{+0}_{-3} dB$	-	20 to 50k	-	Hz
Input impedance	r _i	P _O = 1.0W, f = 1kHz	-	55	-	kΩ
Output noise voltage ²	V _{NO}	$V_{CC} = \pm 42V$, $Rg = 10k\Omega$	-	-	1.2	mVrms
Neutral voltage	V _N	V _{CC} = ±42V	-70	0	+70	mV

Notes.

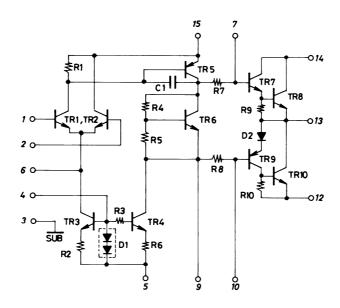
All tests are measured using a constant-voltage supply unless otherwise specified.

- 1. Output noise voltage is measured using the transformer supply specified below.
- 2. The output noise voltage is the peak value of an average-reading meter with an rms value scale. The noise voltage waveform does not include any pulse noise.

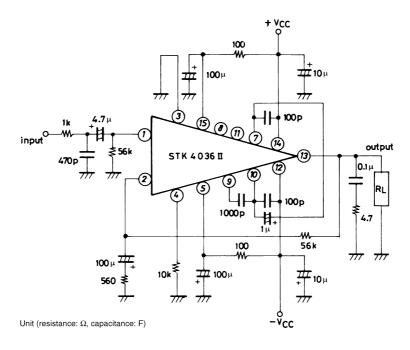
Specified Transformer Supply (MG-200 or Equivalent)



Equivalent Circuit



Sample Application Circuit (50W min AF Power Amplifier)



- No products described or contained herein are intended for use in surgical implants, life-support systems, aerospace equipment, nuclear power control systems, vehicles, disaster/crime-prevention equipment and the like, the failure of which may directly or indirectly cause injury, death or property loss.
- Anyone purchasing any products described or contained herein for an above-mentioned use shall:
 - Accept full responsibility and indemnify and defend SANYO ELECTRIC CO., LTD., its affiliates, subsidiaries and distributors and all their officers and employees, jointly and severally, against any and all claims and litigation and all damages, cost and expenses associated with such use:
 - Not impose any responsibility for any fault or negligence which may be cited in any such claim or litigation on SANYO ELECTRIC CO., LTD., its affiliates, subsidiaries and distributors or any of their officers and employees, jointly or severally.
- Information (including circuit diagrams and circuit parameters) herein is for example only; it is not guaranteed for volume production. SANYO believes information herein is accurate and reliable, but no guarantees are made or implied regarding its use or any infringements of intellectual property rights or other rights of third parties.